
A HOME TO ENABLE

Flora Hill, VIC









DPN CASA CAPACE

Beautiful living experiences for Australians with disabilities

A home to enable. We've created a beautiful living environment that offers flexibility to accommodate residents with various different support needs. The home represents contemporary living at its finest.

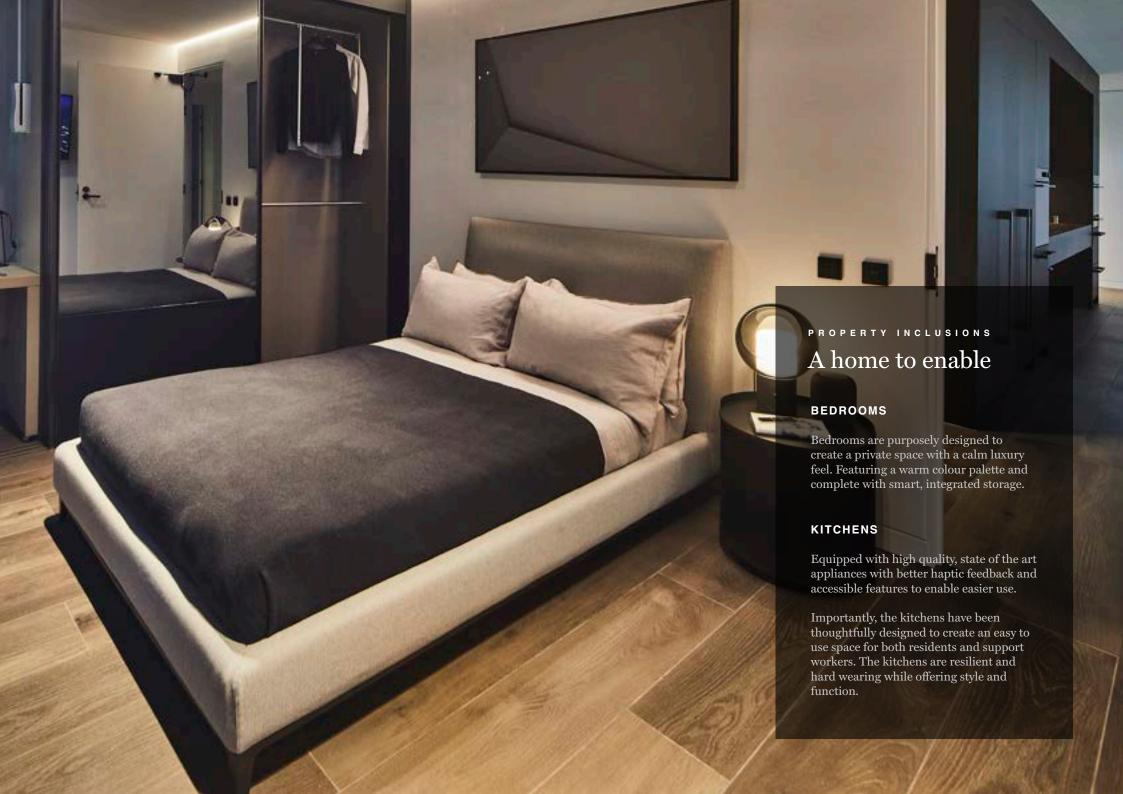
Like nothing before, this home has been purposely designed with the residents in mind. It offers occupants functionality, accessibility and durability. This stylish home lives up to rigorous quality and safety standards, providing an exceptional living space.

Located in an established community, this home brings hand-picked, curated interiors and colour palettes, fixtures and finishes with an emphasis on design, coupled with a calm, luxury feel.

It is planned that this property will be suitable for participants at the following SDA Design Categories as detailed in the table adjacent.



		HIGH PHYSICAL SUPPORT	FULLY ACCESSIBLE	ROBUST	IMPROVED LIVEABILITY
Dwelling 1	3 🖳 2 🖷 1 🚍	X	X	X	√
Dwelling 2	2 🖳 2 🖷 1 🚍	Х	X	√	X



LAUNDRIES

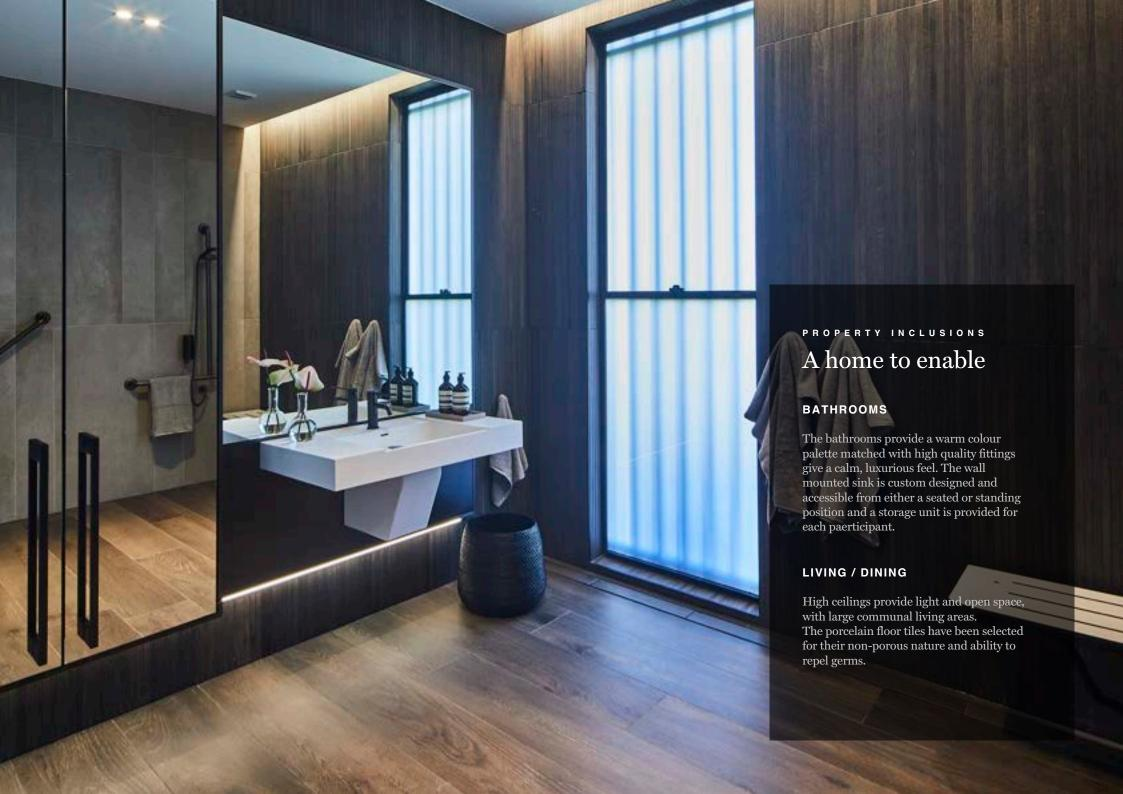
All cupboards have full length handles in colours carefully selected to provide contrast for the visually impaired.

SUPPORT WORKER OFFICES

Secure medicine fridge, filing and storage is available for resident and support worker's safety and privacy. The office is lockable with a secure exit. An admin control panel on the wall gives full access to all automation in the house. Support workers can sleep, if required, on a fold out bed for maximum space efficiency.







CAR SPACES

The carport and car spaces are fully accessible and designed for transport vehicles. A mini-bus with rear or side loading can pull up and easily get people in and out.

OUTDOOR LIVING

The doorway to the garden has a zero threshold, meaning the surfaces are completely flush, with no steps or trip hazards. With participants in mind, where possible, raised garden beds will be 600mm high, enabling gardening from a wheelchair.

Additionally, where possible integrated seating will create a perfect spot for able bodied visitors and participants to sit.

SECURITY

The video intercom system is linked with support workers and participants as required. The house features flood lights and security cameras can be installed.





COHORT FEATURES

Participant suitability

High Physical Support:

- Doors and paths of travel have a wider than standard design for wheelchair access.
- The living room, automation of the lights, curtains and entertainment system can easily be included and controlled by Siri, Apple Home app, or Android devices.
- Height adjustable benches in the kitchen to accommodate cooking from a wheelchair.
- Structural supports can accommodate a hoist if required.
- An accessible, wheelchair friendly wardobe including an additional wheelchair charging bay.
- Fully accessible bathrooms to Australian Standards 1428.1. Reinforced ceilings and walls to take hoist, and grab rail fittings and fixtures, if required.
- The bathroom doors can be automated to provide easy access to the room. Where automation is installed, an information panel will be placed on both sides of the door allowing occupants to see if the room is in use and if the door has been successfully locked.

- Height adjustable benchtops in the laundry are accessible from a standing or seated position to enable chores to be done independently.
- Emergency power solution to allow for a minimum of a 2 hour outage.
- Power supply to door and windows (blinds) for retrofit of automation as necessary.
- Assistive technology ready

Fully Accessible:

- Doors have a wider than standard design for wheelchair access.
- Height adjustable benches in the kitchen to accommodate cooking from a wheelchair.
- An accessible, wheelchair friendly wardobe including an additional wheelchair charging bay.
- Fully accessible bathrooms to Australian Standards 1428.1. Reinforced walls to cater for various grab rails as required.
- Power supply to door and windows (blinds) for retrofit of automation as necessary.
- Height adjustable benchtops in the laundry are accessible from a standing or seated position to enable chores to be done independently.

Robust:

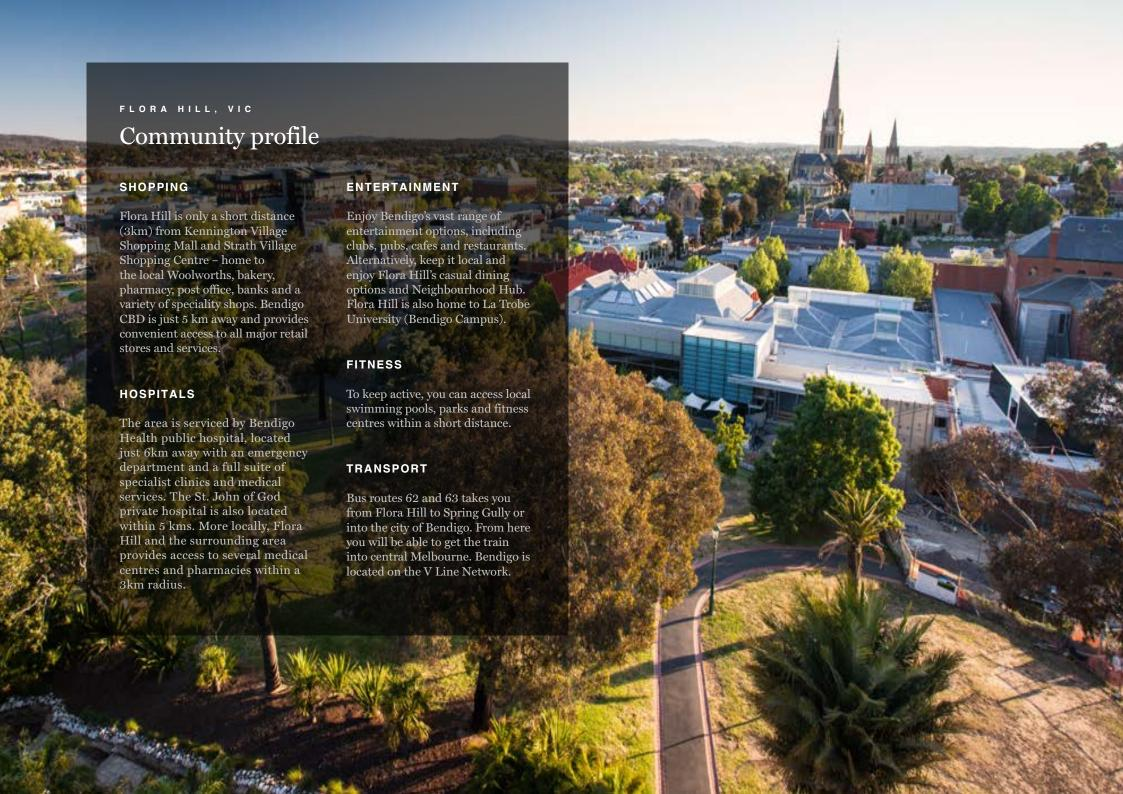
Resilient but inconspicuous materials that can withstand heavy use and minimises the risk of injury and neighbourhood disturbance, including:

- · High impact wall linings, fittings and fixtures
- Secure windows, doors and external areas
- · Laminated glass
- · Sound proofing

Improved Liveability:

Designed to respond to needs of participants through:

- Improved physical access
- Provisions for sensory, intellectual and cognitive imparement. These include luminace contrast, improved wayfinding and lines of sight





BELIEVING IN BETTER

How do I live in a Casa Capace home?

To live in our homes you need to:

- **1.** Be a participant of the NDIS.
- 2. Have SDA included in your NDIS plan. If you are not sure about this, please contact us and we will assist you in finding out if you qualify.
- **3.** Once you qualify, we work with our SIL partner(s) to help get you into a beautiful Casa Capace home.

"Our passion is to help you live the life you want."

SAM KHALIL Group Managing Director

SDA PROVIDER

Casa Capace

- E. mycasa@dpn.com.au
- P. 1300 723 318
- w. casacapace.com.au

SIL PROVIDER

ONCALL is a registered NDIS provider with a reputation for delivering tailored disability services to the highest professional standards.

ONCALL's specialist supported independent living team has the experience and skills needed to support people in all sorts of living arrangements across Metropolitan Melbourne and Regional Victoria.

Other personalised NDIS supports provided include social and community participation, support coordination and behaviour support – all designed to support people's goals to live full, safe and independent lives.

- E. housing@oncall.com.au
- P. 1300 962 468





